

PO Box 37341 Parnell Auckland 1151

Fund name Registered scheme First made available Norfolk Mortgage Trust Norfolk Unit Trusts 19 October 2023

Quarterly Fund Update as at 30 September 2023

What is the purpose of this update?

This document tells you how the Norfolk Mortgage Trust has performed and what fees were charged. The document will help you to compare the fund with other funds. Norfolk Mortgage Management Limited (Manager) prepared this update in accordance with the Financial Markets Conduct Act 2013. This information is not audited and may be updated.

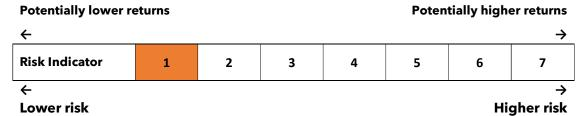
Description of this fund

The Norfolk Mortgage Trust invests in a portfolio of loans secured by registered first and second mortgages over land and buildings in New Zealand and bank deposits. The Investment Objective is to provide investors with an income return at a level higher than bank deposits and competitive with similar investment products. The Manager's objective is to provide investors with a return which exceeds the (after fees) 6-month term deposit rate (published by the Reserve Bank of New Zealand on the last business day of each month of the 6 months of relevant distribution period) by 1.4% per annum after deduction of fees, and any taxes within the Trust and expenses.

Total value of the fund	\$43,628,540.57		
The date the fund started	15 December 2006		

What are the risks of investing?

Risk Indicator for Norfolk Mortgage Trust



The risk indicator is rated from 1 (low) to 7 (high). The rating reflects how much the value of the fund's assets goes up and down. A higher risk generally means higher potential returns over time, but more ups and downs along the way.

To help you clarify your own attitude to risk you can seek financial advice or work out your risk profile at https://sorted.org.nz/tools/investor-profiler/

Note that even the lowest category does not mean a risk-free investment, and there are other risks that are not captured by this rating.

This risk indicator is not a guarantee of a fund's future performance. The risk indicator is based on the annualised returns data for the 5-year period ending 30 September 2023. Whilst risk indicators

are usually relatively stable, they do shift from time to time. The risk indicator will continue to be updated in future fund updates.

See the Product Disclosure Statement (PDS) for more information about the risks associated with investing in this fund.

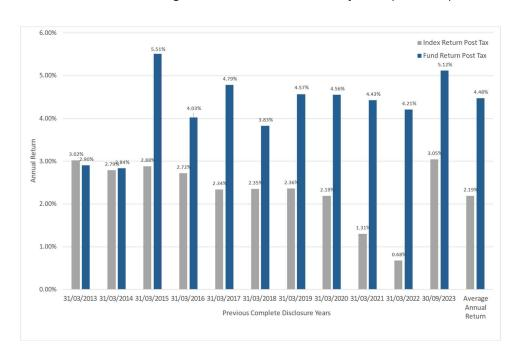
How has the fund performed?

	Average over past 5 years	Past year
Annual return (after deductions for charges and tax)	4.59%	5.12%
Annual return (after deductions for charges but before tax)	6.43%	7.17%
Market index annual return (reflects no deduction for charges and tax)	2.46%	4.24%

The Market Index Annual Return is based on the 6-month term deposit rate published by the Reserve Bank of New Zealand on the last business day of each month (see https://www.rbnz.govt.nz/statistics/series/exchange-and-interest-rates/retail-interest-rates-on-lending-and-deposits). This rate is the advertised interest rate paid for a new 6-month term deposit of \$10,000.00. It is weighted by each of the surveyed registered banks' share of household deposits from the aggregate registered bank statistical returns supplied to the Reserve Bank of New Zealand. More information on the Market Index is available on the offer register.

Important: This does not tell you how the fund will perform in the future.

This shows the return after fund charges and tax for each year ending 31 March since the fund started. The last bar shows the average annual return for the last 10 years, up to 30 September 2023.



Returns in this update are after tax at the highest prescribed investor rate (PIR) of tax for an individual New Zealand resident. Your tax may be lower.

What fees are investors charged?

Investors in Norfolk Mortgage Trust are charged fund charges. In the year to 31 March 2023 these were:

	% of net asset value
Total fund charges	2.65%
which are made up of:	2.63 %
Total management and administration charges	2.65%
including:	2.03%
Manager's basic fee	2.50%
Other management and administration charges	0.15%
Total performance-based fees	0.00%
Other charges	Nil

All charges are GST inclusive.

Investors may also be charged individual action fees for specific actions or decisions (for example, for withdrawing from or switching funds). See the PDS for more information about those fees.

Example of how this applies to an investor

Small differences in fees and charges can have a big impact on your investment over the long term.

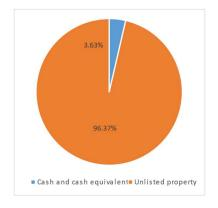
Alex had \$10,000 in the fund at the start of the year and did not make any further contributions. At the end of the year, Alex received a return after fund charges and tax were deducted of \$512 (that is 5.00% of their initial \$10,000). Alex also paid \$0 in other charges. This gives Alex a total return after tax of \$512 for the year.

What does the fund invest in?

This shows the type of assets that the fund invests in:

Actual Investment Mix

Cash and cash equivalents	3.63%
Unlisted property	96.37%





Top 10 Investments

Asset Name	% of fund net assets	Туре	Country	Credit rating (if applicable)	
1 st registered mortgage residential Auckland	5.89%	Unlisted property	New Zealand	N/A	
1st registered mortgage commercial Waikato	5.73%	Unlisted property	New Zealand	N/A	
1 st registered mortgage residential Auckland	4.56%	Unlisted property	New Zealand	N/A	
1st registered mortgage residential Hawkes Bay	4.43%	Unlisted property	New Zealand	N/A	
1st registered mortgage rural Canterbury	4.04%	Unlisted property	New Zealand	N/A	
1st registered mortgage residential Taranaki	3.87%	Unlisted property	New Zealand	N/A	
1st registered mortgage residential Waikato	3.87%	Unlisted property	New Zealand	N/A	
1st registered mortgage residential Auckland	3.86%	Unlisted property	New Zealand	N/A	
1 st registered mortgage residential Waikato	3.74%	Unlisted property	New Zealand	N/A	
1st registered mortgage rural Taranaki	3.67%	Unlisted property	New Zealand	N/A	
Total value of the top 10 assets makes up 43.66% of the fund.					

Key personnel

Name	Current Position	Time in current position	Previous or other current position	Time in previous or other current position
Jack Porus	Chair	7 years, 3 months	Chair, Norfolk Financial Management Ltd	9 years, 10 months
Stuart Smith	Executive Director	7 years, 3 months	Director, Norfolk Financial Management Ltd	9 years, 10 months
Glenys Holden	Chief Executive	5 years, 3 months	Manager, Norfolk Mortgage Management Ltd	1 year, 6 months

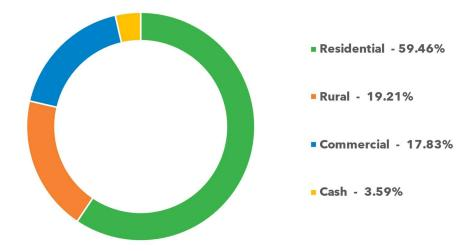
Additional Information

The Manager has prepared this additional information in accordance with the Financial Markets Conduct (Managed Funds - Loan Disclosure Requirements) Exemption Notice 2019.

This shows the types of assets that the fund invests in, where secured loan asset types (residential, commercial and rural) are shown as a percentage of total assets.

Asset types:

- Residential secured loans for which the principal secured property is residential property.
- Commercial secured loans for which the principal secured property is commercial property.
- Rural secured loans for which the principal secured property is rural property.
- Cash cash held on call or term deposits with a remaining term to maturity of three months
 or less.



Loan Risk by Region

Regions	% by	% by asset	% by asset	% by asset
	geographic	type	type	type
	region	Residential	Commercial	Rural
Auckland	24.66%	22.47%	8.28%	
Waikato	30.75%	12.68%	10.20%	1.79%
Northland	16.22%	6.37%		9.85%
Taranaki	10.77%	6.64%		4.13%
Canterbury	6.66%	2.52%		4.14%
Hawke's Bay	8.10%	5.55%		
Wellington	2.37%	2.37%		
Nelson	0.47%	0.47%		

This table shows the composition of the secured loans expressed as a percentage of the total loans according to each geographical region and, within each geographical region, shows the proportion of secured loans to asset types.

Lending Limits

For first mortgages, at the time of approval the loan must be within 75% of the value of the mortgaged property. For second mortgages, at the time of approval, the loan together with the prior first mortgage must be within 75% of the value of the mortgage property.

Further information

You can also obtain this information, the PDS for the Norfolk Mortgage Trust, and some additional information from the offer register at https://disclose-register.companiesoffice.govt.nz/

Notes

Returns calculated for the fund in this update are on the basis that all distributions are reinvested in the fund. Current investors receive distributions on a monthly basis with some investors reinvesting their distributions.